

Amarr<sup>®</sup> Designer's Choice Energy Efficient Steel Carriage House Garage Doors



Design and energy efficiency make the Amarr Designer's Choice doors popular models. With triple-layer construction and superior insulation R-Value of 19.40\*, these durable low-maintenance doors give you the ultimate in quiet operation and energy efficiency.



LPBB • LONG BEAD BOARD

### PANEL DESIGNS

### BB • BEAD BOARD





### ENERGY EFFICIENCY

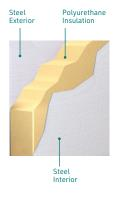


For the best thermal performance, select a door with a low U-factor (less heat transfer) or high R-value (more heat resistance) rating.

\*DC3200 True White Bead Board only

# Amarr<sup>®</sup> Designer's Choice

### Construction



# DC3138/DC3200

STEEL

Triple-Layer: Steel + Insulation + Steel

For the toughest most energy-efficient steel door, Amarr Designer's Choice triple-layer doors include the ultimate in thermal properties, plus a layer of steel for a finished interior look and added durability.

- Heavy-duty exterior and interior steel
- Durable, reliable, low maintenance
- Environmentally safe polyurethane insulation
- Superior energy efficiency
- Extra quiet operation

1		
	AMARR DESIGNER'S CHOICE DC3138	AMARR DESIGNER'S CHOICE DC3200
PANEL DESIGNS		
Bead Board	TW/Color Zone	•
Long Bead Board		•
Recessed		•
INSULATION	Polyurethane	Polyurethane
U-FACTOR 📚	0.24	0.19 <sup>†</sup> - 0.23
R-VALUE <sup>1</sup>	14.46	19.40 - 13.35
DOORTHICKNESS	1-3/8" (3.5cm)	2" (5.1cm)
STEELTHICKNESS	27/27 ga	27/27 ga
WOODGRAIN EXTERIOR TEXTURE	•	•
END STILES Painted	•	•
BOTTOM WEATHER SEAL	•	•
DECORATIVE GLASS OPTIONS	All	All
INSULATED GLASS OPTIONS*	•	•
WIND LOAD <sup>2</sup> AVAILABLE	•	•
DOORWIDTHS	8', 9', 16'	All Standard Sizes
DOOR HEIGHTS	All Standard Sizes	All Standard Sizes
PAINT FINISH WARRANTY <sup>3</sup>	Lifetime	Lifetime
WORKMANSHIP/HARDWARE WARRANTY <sup>3</sup>	5 Years	Lifetime
R-value is in accordance make sure your garage door visi	t amarr.com or contact your	Verified thermal performance rating per DASMA Thermal Performance Verification Program.

## **Specifications**

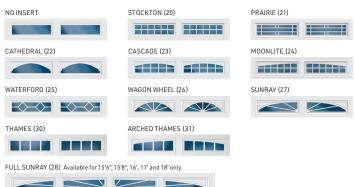
### CLEAR (C) OBSCURE (0)\*

FROST (WF)\* DARK TINT (WD)\* 

3/32" (0.24cm) Single Strength

**Glass** Options

# Window inserts shown on Clear glass; inserts also available with Obscure, Frost and Dark Tint glass.

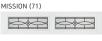


### **DecraGlass<sup>™</sup>Windows**

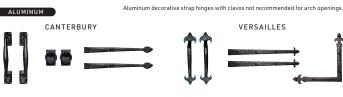
Tempered obscure glass with baked-on ceramic designs; design visibility varies due to lighting

TRELLIS (76) 0,50,50 0,50,50

JARDIN (75) 8XX 8XX VICTORIAN (54) 



## **Decorative Hardware**




STAMPED STEEL MAGNETIC ABS VINYL BLUE RIDGE CASTLE ROCK MAPLE CREEK CLAVOS NOTTINGHAM ALPINE

**DASMA** MAL PERFORMANC VERIFICATION

Amarr participates in the DASMA Thermal Performance Verification Program. The program verifies the thermal performance of a complete sectional door assembly. The lower the U-factor rating, the better the thermal performance.

### Colors





Amarr doors are pre-painted; homeowners can use exterior latex paint for custom colors. Visit **amarr.com** for painting instructions. Non-factory painting of garage door voids the paint finish warranty.

### Amarr Company

Winston-Salem, NC 27105 www.amarr.com



Amarr as word and logo are trademarks belonging to Amarr Company, owned by ASSA ABLOY. ©ASSA ABLOY Printed in USA Form #6390225/15M/RRD

meets local building codes. local Amarr dealer \*Price upcharge applies. <sup>†</sup>True White Bead Board only

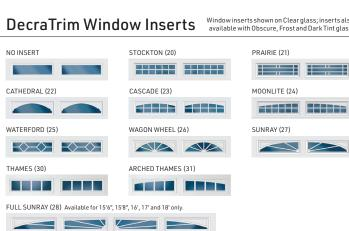




Sectional door products from Amarr Company may be the subject of one or more U.S. and/or foreign, issued and/or pending, design and/or utility patents. Part of ASSA ABLOY.



\*Price upcharge applies.





HEARTLAND (70)



Aman cotor zone Amarr Color Zone Over 800 Sherwin-Williams<sup>®</sup> SnapDry™ paint colors; approved color list is at amarr.com/amarr\_color\_zone. Visit your local Sherwin-Williams store for paint chips SHERWIN WILLIAMS.





Insulated glass\* available in Clear, Frost and Dark Tint